

By Roger Cytron 01/12/13



How to change


Dis

to

Dat



Insect Zapper



GrassMaster©

Materials/Tools

- 1. Electronic Insect Zapper (Harbor Freight, etc.)
- 2. 4" inexpensive, flat handled strainer (grocery stores)
- 3. Clip lead plus extra wire
- 4. Small washers
- 5. Electrical tape
- 6. 2 "D" batteries
- 7. 1/4" drill bit
- 8. Wire stripper
- 9. Rail nipper
- 10. Soldering iron (soldering gun preferable)
- 11. Phillips screwdriver

Step 1 – Disassemble Zapper




Disassembly




Assembly



Assembly



Assembly



Final Assembly



Ready to Flock!



Examples







